

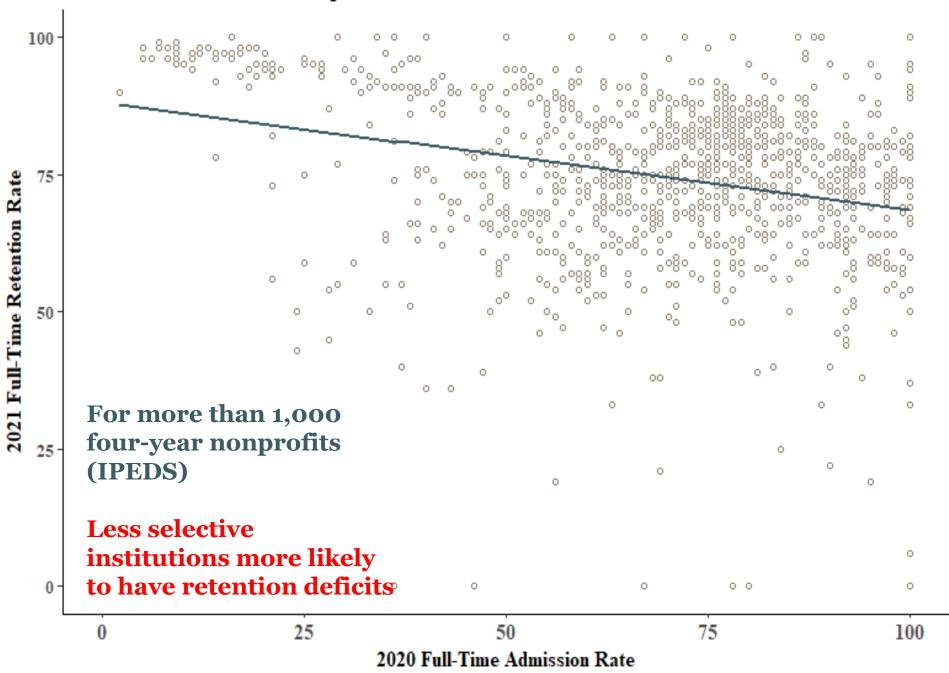
## Data-Driven Assessments for Admissions, Goal-Setting, and Retention

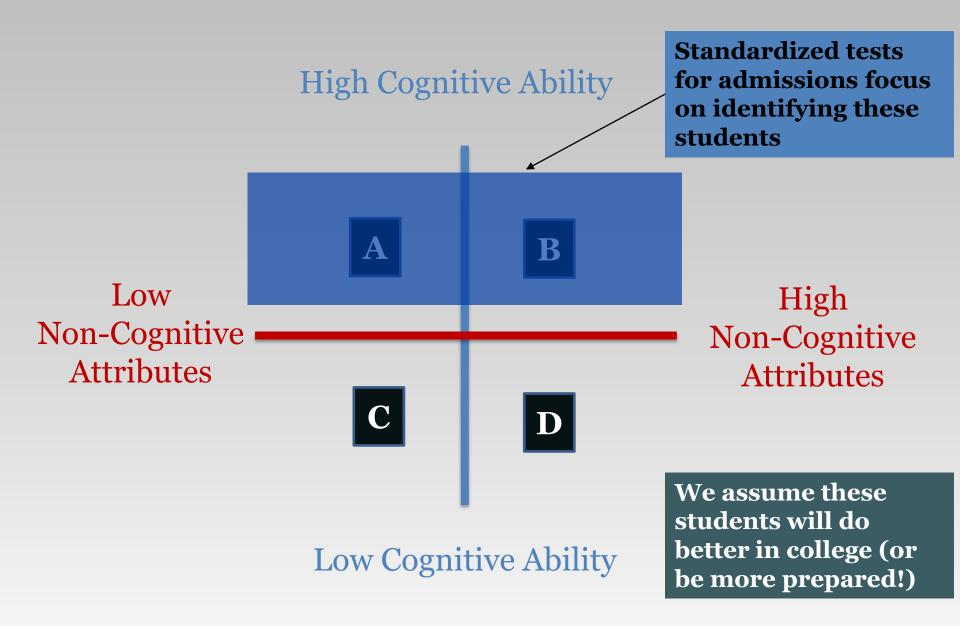
**CIC Presidents Institute** 

January 6, 2023

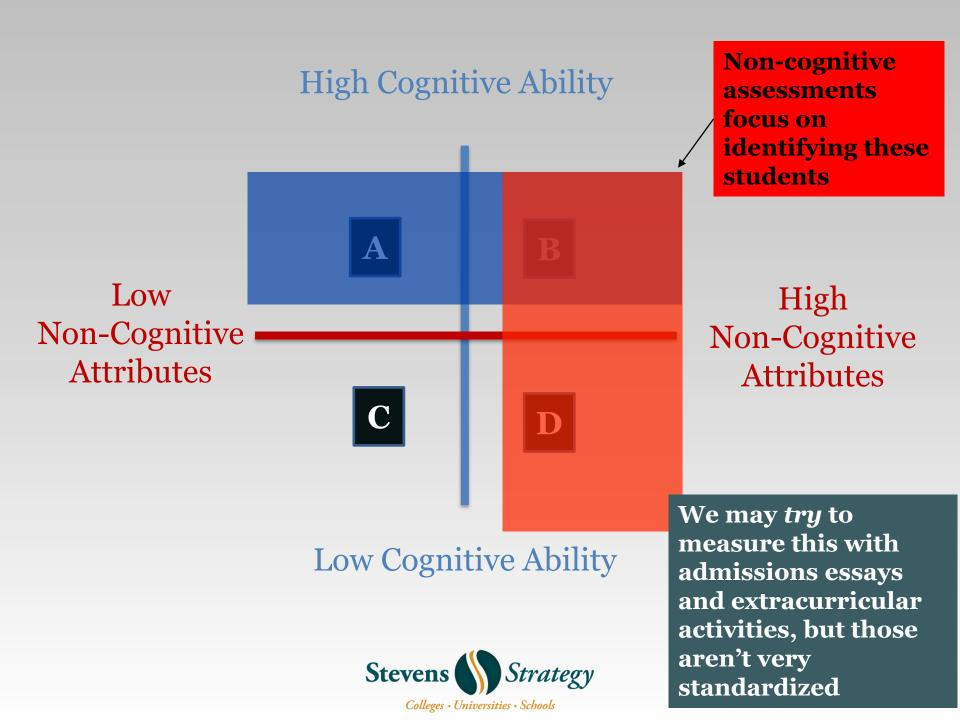
Research Round Robin

#### Relationship between Admission Rate and Retention Rate

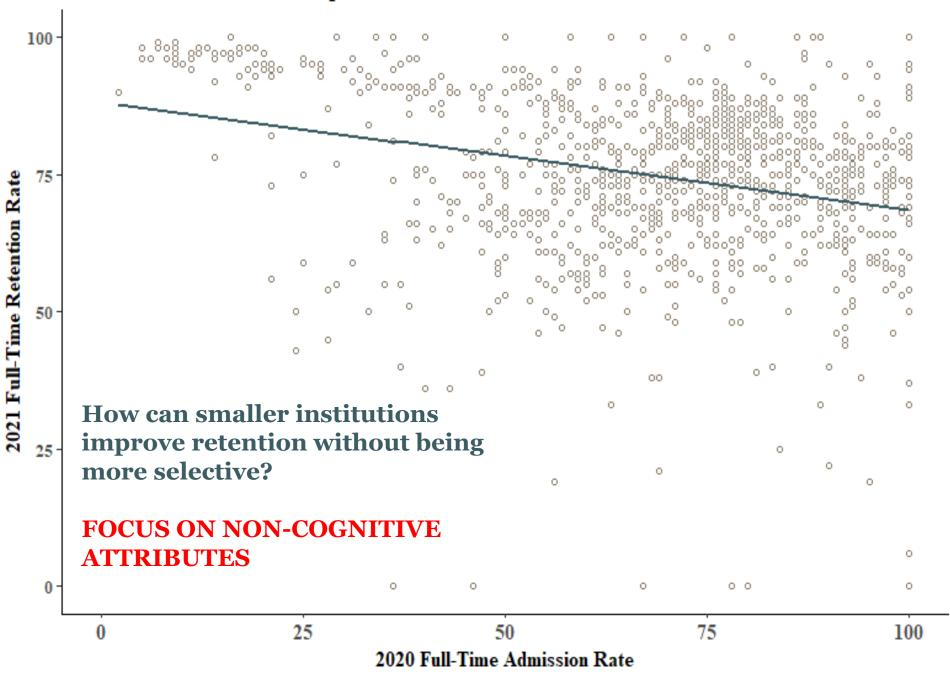








#### Relationship between Admission Rate and Retention Rate



#### Non-Cognitive Variables Predict Real **Outcomes**

#### **Non-Cognitive Variables Predict:**

Career Success

Healthy Relationships

Physical Health

Academic Performance and Retention

- Career success & positive career outcomes (Roberts et al., 2003)
- More positive relationship interactions, better relationship quality (Donnellan et al., 2005)
- Better physical health (Cohen & Williamson, 1991; Jerram & Coleman, 2010)
- Some non-cognitive variables are associated with better academic performance, even after accounting for intelligence (Gasser et al., 2004; Poropat, 2009)



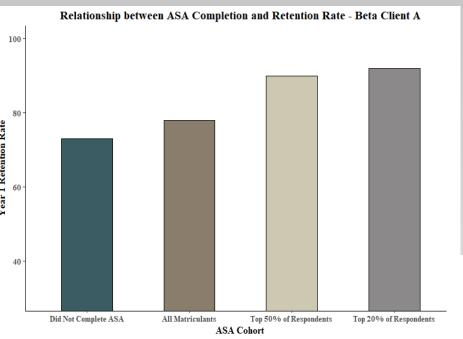
## What is the Applicant Success Assessment (ASA)?

- Assessment tool
  - Applied people analytics and psychological science
  - 55 questions, web-based
  - Tailored report for each student
  - 7 dimensions + Student Success
- Identifies risk factors for non-persistence
  - Based on non-cognitive factors (unlike standardized tests)
  - Useful for *mitigating risks* to <u>improve retention</u>
- Predicts likelihood of success at *any* higher education institution



- Based on two institutions in the northeast (both small, nonprofits)
- Completion of the ASA predicts retention
- The ASA "Student Success Score" predicts GPA
- Including the ASA in statistical modeling improves prediction (beyond cognitive tests)





At both institutions, retention was <u>highest</u> for students with a "success score" in the top 20%.

At both institutions, retention was <u>lowest</u> for students who didn't take the ASA when invited

Relationship between ASA Completion and Retention Rate - Beta Client B

100

80

100

Did Not Complete ASA

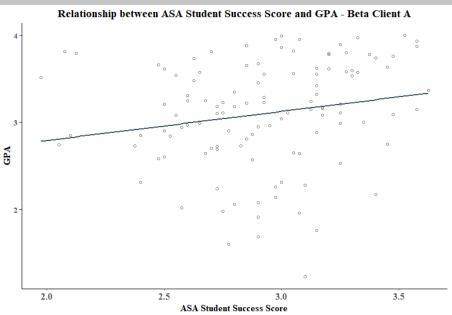
All Matriculants

Top 50% of Respondents

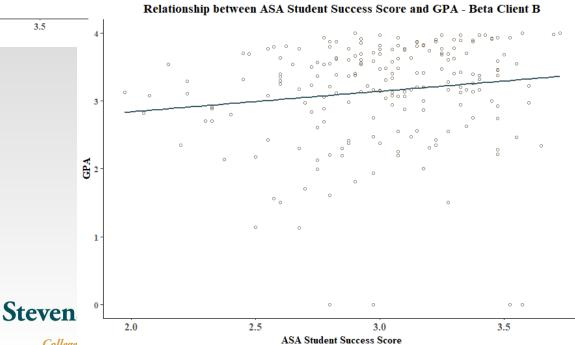
Top 20% of Respondents

ASA Cohort



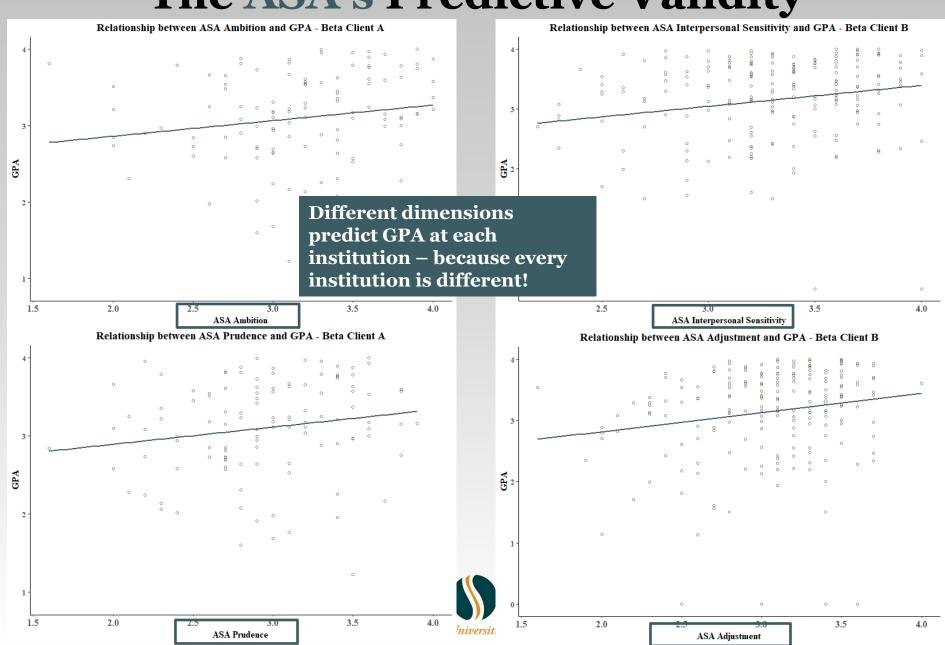


At both institutions, there's a positive correlation between **ASA Student Success** and GPA.



Copyright © 2023 by Stevens Strategy® LLC All rights reserved.

College



#### A Model for Using the **ASA**

Take the
ASA
(those who
don't
already
have a
"red flag")



Review
ASA with
advisor or
counselor;
discuss
risk
factors



At least 1
session to
brainstorm
strategies
for
mitigating
risks,
building on
strengths



Student journals or keeps track of strategy deployment and effectiveness



Follow-up sessions

## During First Year

Stevens Strategy consultants can train your advisors on how to use the ASA with students



#### Learn More About the ASA



**Email:** rpauletti@stevensstrategy.com

Phone: (561) 662-6357

Web:

https://www.stevensstrategy.com/consultants/r

achel-pauletti/



Curious about the ASA? Scan this code to take the ASA and get your tailored report.

# Rachel Pauletti, Ph.D. Director of Consulting for Stevens *Strategy*

